Further Analysis of Bike/Scooter Pilot

Enforcement Recommendations

For non-compliance specific to geographic issues (Venice Beach, Echo Park, or Hollywood Blvd), we suggest the following enforcement structure:

Instance	Deployment Suspension	
1st instance	48 hour deployment suspension	
2nd instance	1-week deployment suspension	
3rd instance	1-month deployment suspension	
4th instance	Permanent deployment suspension	

For issues that are not geographic in nature (equity program, customer service, etc.), we suggest the following enforcement structure:

Instance	Deployment Suspension	
1st instance	Warning	
2nd instance	Warning and fine	
3rd instance	Permit revocation	

Date:	6-	- 12-	19
Submitte	d in	Tran	Committee
Council I	File No	17-	1125
Item No.		25	
Deputy:_	R	blic	

Further Analysis of Bike/Scooter Pilot

Conclusions

- Spin has the lowest ratio of service requests to deployed vehicles (accounting for differing fleet sizes)
- Spin has the lowest number of total service requests
- Spin has the lowest share of total service requests

Source: "DOCKLESS BIKE/SCOOTER SHARE PILOT PROGRAM UPDATE", LADOT, June 5, 2019

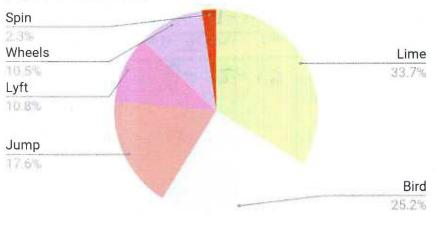
Period: February 28, 2019 - May 28, 2019

Note: Bolt and Sherpa are excluded from the analysis due to having no deployed vehicles in the time period. Service requests in which the constituent did not know or provide the name of a responsible company are also excluded.

763 763 70 Spin Wheels Lyft Jump Bird Lime

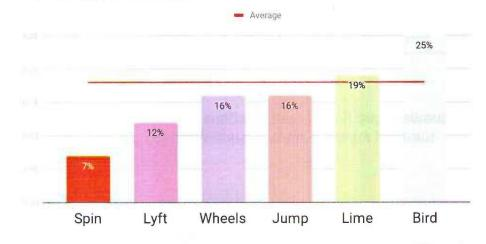
Share of Total Service Requests

(Only known vendors included)



Share of Deployed Vehicles with Service Requests

Sequential Total developert vehicles.



Total Service Requests

Dockless Pilot Program Update

LADOT | June 12, 2019 Transportation Committee

Pilot Overview

LADO

LADO

NEW

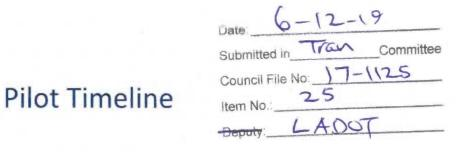
MOBILITY

MOBILITY



- 1. Pilot Overview
- 2. Community Outreach
- 3. Sidewalk Riding
- 4. Enforcement
- 5. Safety

ADD NEW MOBILITY





LADOT NEW MOBILITY

Dockless Mobility in Los Angeles

- LADOT received 11 applications for the Dockless On-Demand Personal Mobility One-Year Permit
- 8 operators received permits
- 36,170 total permitted vehicles
- 17,660 vehicles permitted in DACs



Permitted Operators

Operator	Total Vehicles Permitted
BIRD	6,500
BOLT	500
JUMP	5,500
💮 lime	5,500
lyA	4,000
SHERPA	670
SPIN	10,500
WHEELS Q	3,000
Total	36,170

LADOT

NEW MOBILIT

MOBILITY

1,200,000
Image: Constraint of the second secon

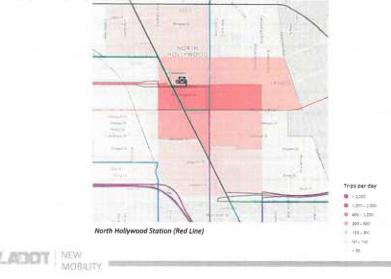
Hotspots: Council District 1

Hotspots: Council District 2

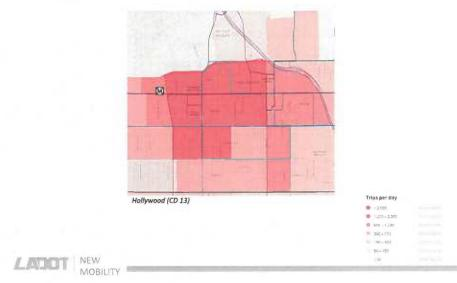
January 1, 2019 - April 11, 2019

1.4.5.0

MOBILITY



Hotspots: Council District 13



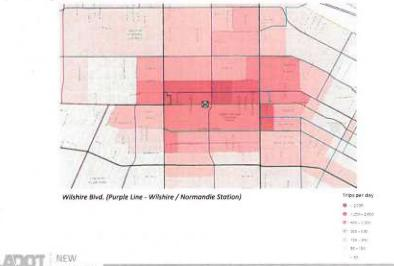
Hotspots: Council District 4 and 5



Trips per day . . 2.055 4 1 200 - 2 000 A 600 - 1,200 300 - 800 * 150 - 300 50 = 150 × 90

Hotspots: Council District 10

MOBILITY



Hotspots: Council District 11



Hotspots: Council District 14



Average Weekly Deployment

June 5 - June 11, 2019

MCBILITY

Company	Number of Vehicles
Bird	5,302
Lime	5,146
Lyft	5,324
JUMP	4,816
Sherpa	555
Spin	1,980
Wheels	3,060
Total	26,182

MyLA311 Service Requests

February 28, 2019 - May 28, 2019

Provider	Number of SRs
Bird	763
Jump	534
Lime	1,018
Lyft	325
Sherpa	3
Spin	70
Wheels	316
None Indicated*	107
Total	3,136

*Service requests are routed to the Bureau of Transportation Technology for requests where a constituent does not know or provide the name of the responsible company.

Community Outreach

Phase I Community Meetings

- Hosted 5 community meetings between 2/26 and 3/20
- Attendees included constituents, BIDs, operators, neighborhood councils, and CD staff
- Meeting locations are determined based on dockless device usage



MOBILITY

Phase II Community Meetings

- May 29 Van Nuys City Hall (CD 6)
- June 3 Little Tokyo Public Library (CD 14)
- June 4 Fairfax Library (CD 4)

/ ADDT

MOBILITY

• June 5 - Wilshire Library (CD 4)

MOBILITY

- June 11 West LA District Office (CD 5, CD 11)
- June 12 Abbot Kinney Memorial Branch Library (CD 11)

Sidewalk Riding

Education Campaign

THE 8+SCOOTER RULES TO KNOW BEFORE YOU GO...

ربانا عناري friend **BE SAFE. AVOID A TICKET.** WEAR A HELMET. (RECOMMENDED) PARK RESPECTFULLY. ONE PERSON PER SCOOTER.

HAVE A LICENSE. **RIDE ON THE STREET.** SUBMIT REQUESTS ON MYLA311.

No Riding on Sidewalks





and do not ride on side



LADOT

NEW

MOBILITY =

Enforcement

LAPD Citations

NEW

MOBILITY

January 1, 2019 - April 27, 2019

1.6000

LAPD Traffic Division	Number of Citations
West	90
South	6
Central	20
Valley	2
Total	118

Venice Beach Special Operations Zone





Reported Incidents

From January 1 through May 25, 2019, the Los Angeles Fire Department reported **<u>160</u>** incidents involving e-scooters:

- 80 patients had an electronic patient care report
- 37 patients transported by paramedics (TSP ALS)
- 22 patients transported by EMTs (TSP BLS)
- 21 patients treated with no transport



LAPD Collisions w/ Scooters

January 1, 2019 - April 27, 2019

Type of Collision	Number
Severe Injury to Scooter Driver	10
Visible Injury to Scooter Driver	18
Fatal Injury to Scooter Driver	1
Scooter Driver Complained of Pain	29
No Injury/Hit and Run	3
No Information	1
Total	62

ALIMON LOCAT Ihank ynedt